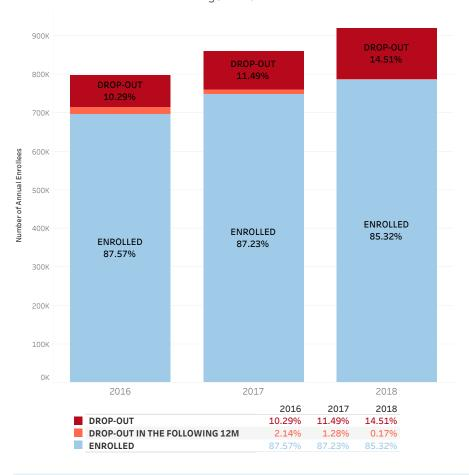
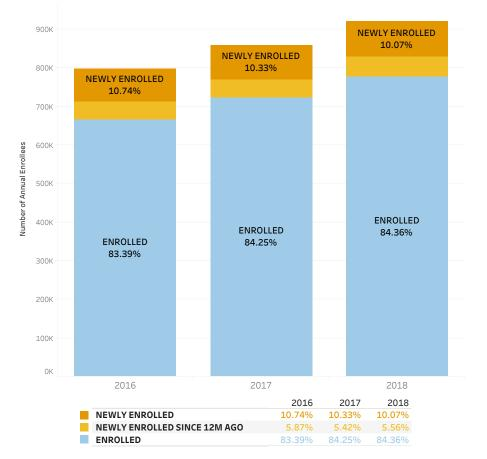

ENROLLMENT DROP-OUT RATE Age 21 - 64




ENROLLMENT NEWLY-ENROLLED RATE Age 21 - 64





Member B Drop-out in the following 12 months, but re-enrolled at some point after 12 months from the last enrollment Member C Enrolled at some point in the following 12 months

Note: An increase in annual disenrollment rate among Medicaid beneficiaries (age 21 - 64) is observed during calendar year 2016, 2017, and 2018 with 12.43%, 12.77%, and 14.68% respectively.



Member D Never enrolled in Medicaid previously

Member E Enrolled in Medicaid 12 months prior, dropped out, then re-enrolled in the current year of measurement Member F Enrolled at some point in the preceding 12 months