

Using substance use disorder needs assessments for addiction treatment capacity and quality improvement

February 17, 2022

Tami L. Mark, PhD, MBA



RTI International is a trade name of Research Triangle Institute. RTI and the RTI logo are U.S. registered trademarks of Research Triangle Institute.

www.rti.org

Today's Learning Objectives

- Describe the purpose of substance use disorder needs assessments
- Understand how needs assessment data can be used to help with capacity planning and quality improvement
- Understand the potential limitations of needs assessment data and how to address them

Polling Question

Affiliation:

- □ Provider organization
- □ Managed care organization
- □ Government agency
- □ Other

Overview of Substance Use Disorder Needs Assessments and Patient Placement Medical Necessity Criteria

Substance use disorder (SUD) needs assessments have many goals in addition to helping determine appropriate level of care

- ✓ Diagnosis & treatment planning
- ✓ Therapeutic alliance & shared decision-making
- Documentation & communicating to other clinicians and providers
- ✓ Determine the most clinically appropriate level of care

Brief history of the development of substance use disorder patient placement criteria.

Substance Use Disorder Treatment in 1970s



Alcoholics and narcotics anonymous



Federal Block Grant Funding



Methadone Maintenance



Antabuse

Substance Use Disorder Treatment in 1980s



Alcoholics and narcotics anonymous



Outpatient therapies



Methadone Maintenance



Antabuse



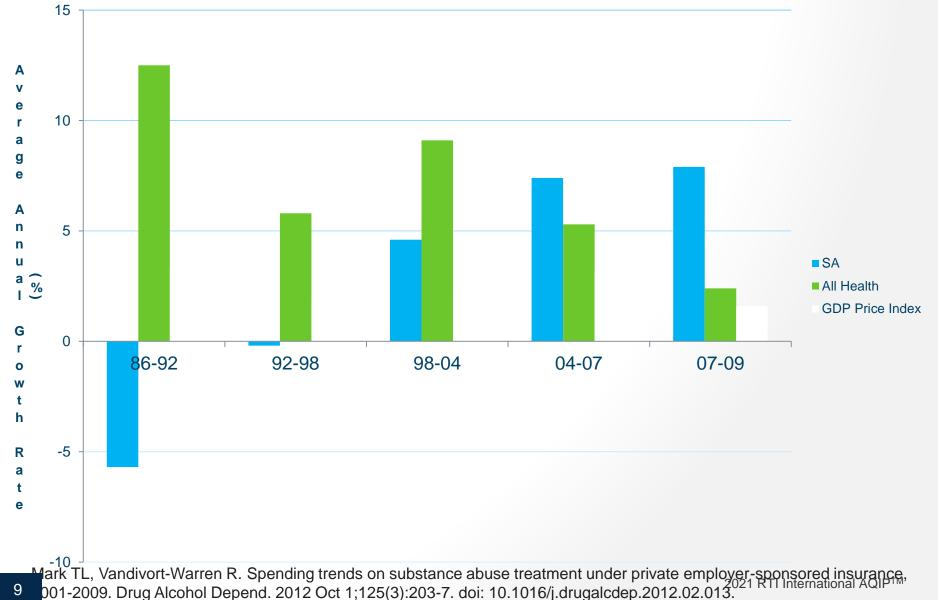
Residential rehabilitation centers



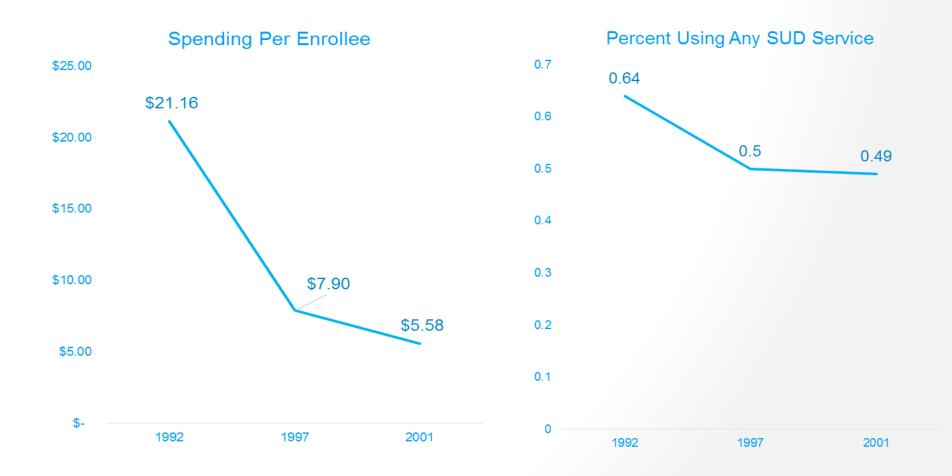


Federal block grants

Private insurance spending on substance abuse plunged from 1986 – 1992 as a result of MCO constraints on usage



Percent Using Any SUD Services Declined As Well



Source: Mark TL, Coffey RM. Decline in receipt of substance abuse treatment by the privately insured, 1992-2001. *Health Affairs*. 2004 Nov-Dec;23(6):157-62

Patients stuck between providers and MCOs



AT A GLANCE: THE SIX DIMENSIONS OF MULTIDIMENSIONAL ASSESSMENT

ASAM's Criteria uses six dimensions to create a holistic, biopsychosocial assessment of an individual to be used for service planning and treatment across all services and levels of care. The six dimensions are:



DIMENSION 1

Acute Intoxication and/or Withdrawal Potential

Exploring an individual's past and current experiences of substance use and withdrawal

DIMENSION 2

Biomedical Conditions and Complications Exploring an individual's health history and current physical health needs



DIMENSION 3

Emotional, Behavioral, or Cognitive Conditions and Complications Exploring an individual's mental health history and current cognitive and mental health needs



DIMENSION 4

Readiness to Change Exploring an individual's readiness for and interest in changing



DIMENSION 5

Relapse, Continued Use or Continued Problem Potential

Exploring an individual's unique needs that influence their risk for relapse or continued use



DIMENSION 6

Recovering/Living Environment

Exploring an individual's recovery or living situation, and the people and places that can support or hinder their recovery

ASAM CONTINUUM OF CARE

ADULT



- 2.1 Intensive Outpatient Services
- 2.5 Partial Hospitalization Services
- 3.1 Clinically Managed Low-Intensity Residential Services
- 3.5 Clinically Managed High-Intensity Residential Services
- 3.7 Medically Monitored Intensive Inpatient Services
- 4 Medically Managed Intensive Inpatient Services



ADOLESCENT

Assessment \rightarrow Level of Care Matching

ASAM PLACEMENT CRITERIA

LEVELS OF OF CARE	1. OUTPT	2. INTENSIVE OUTPT	3. MED MON INPT	4. MED MGD INPT
CRITERIA				
Intoxication/ Withdrawal	no risk	minimal	some risk medical	severe risk 24-hr acute
Medical			monitoring	med. care
Complications	no risk	manageable	required	required
Psych/Behav				24-hr psych. & addiction
Complications	no risk	mild severity	moderate	Tx required
		cooperative	high resist.,	
Readiness		but requires	needs 24-hr	
For Change	cooperative	structure	motivating	
		more symptoms,	unable to	
Relapse	maintains	needs close	control use in	
Potential	abstinence	monitoring	outpt care	
			danger to	
			recovery,	
		less support,	logistical	
Recovery		w/ structure	incapacity	
Environment	supportive	can cope	for outpt	

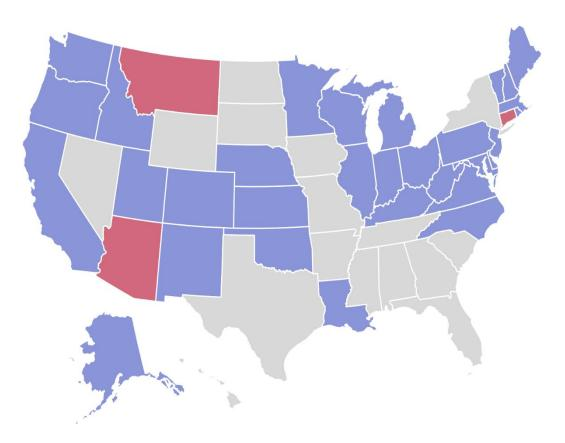
Advantages ASAM Patient Placement Criteria

- Moves from program-driven, one-sized fits all approach focused on substance use to individualized treatment planning based on multidimensional assessment
- Educates patients, families, providers, judges, payers about addiction and treatment programs facilitating shared decision-making
- Gets payers and providers on the "same page"
- Helps ensure parity compliance

Criteria have evolved and improved overtime

- Research demonstrates that LOC tools are reliable
- Research shows that LOC tools are valid (patients matched to correct level of care have better outcomes)
- Research shows that ASAM improves patient understanding of and agreement with LOC recommendations.
- Software and training to encourage fidelity
- Standards for level of cares

Medicaid 1115 Demonstrations Accelerated Use of SUD Level of Care Criteria



Section 1115 SUD Demonstration
Approved Pending None

Questions/Comments

- Does this timeline align with your experience?
- Is my description of ASAM consistent with how it is being used in your organizations?

Using Level of Care Assessment Data for Capacity Planning and Quality Improvement

Network Adequacy Toolkit

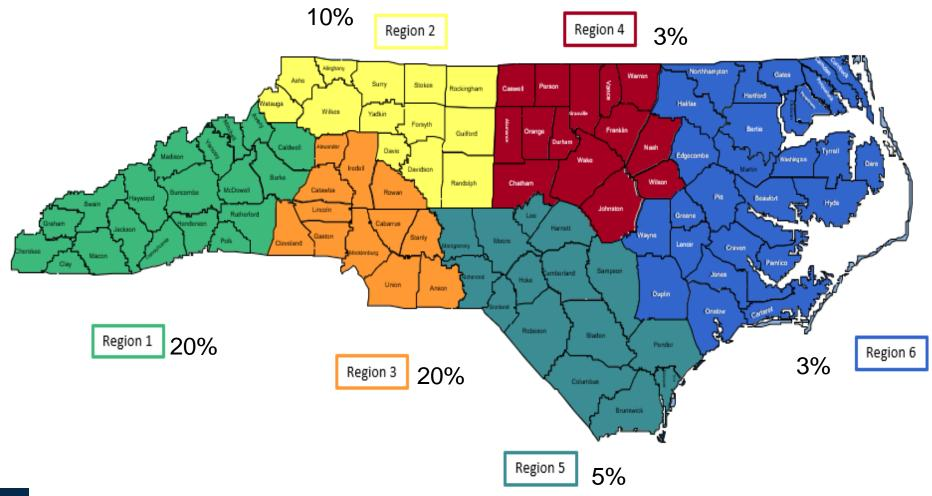
- Time and distance calculations
- Wait time
- Patient surveys
- Simulated shopper calls
- Level of care assessment data

ASAM Data From California Counties

No Difference ASAM & Referral	76%	81,579
Patient Preference	7%	7,361
Clinical Judgment	9%	9,718
LOC Not Available	0.1%	161
Geographic Accessibility	0.3%	364
Family Responsibility	0.2%	191
Legal Issues	1%	1,229
Lack of Insurance/Payment Source	0.1%	107
Other	6%	6,609
	100%	107,319

Percent Reporting Care Not Available (Hypothetical Data)

Managed Medicaid Coverage Regions

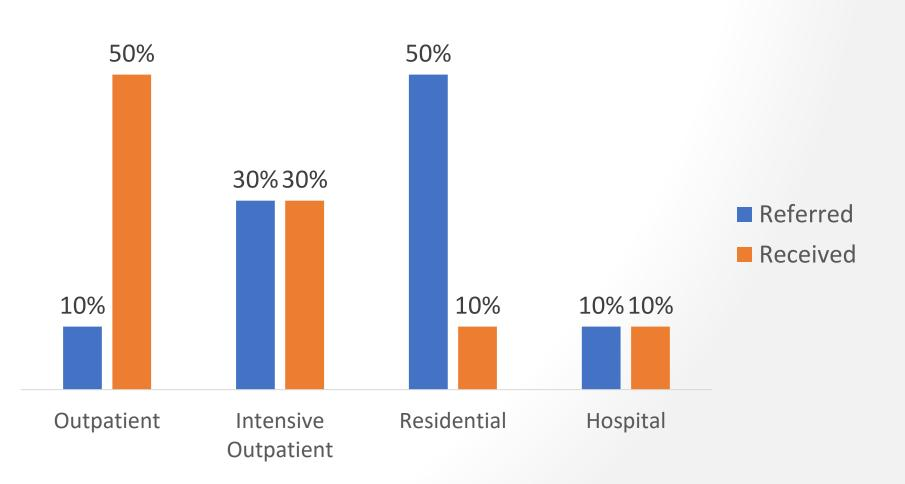


Disagreement between Recommended and Referred by Patient Characteristics (Hypothetical Data)

Reasons for Difference

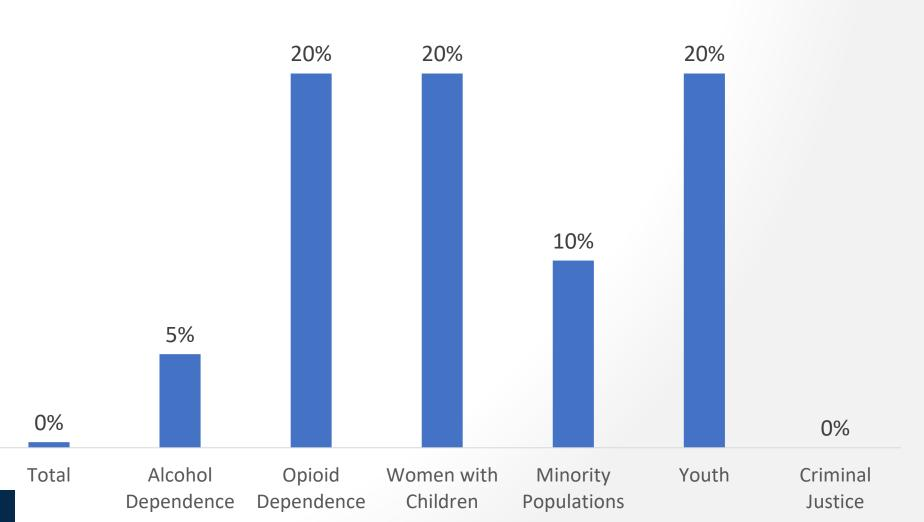
		Difference Recommended and Referred	Patient preference	Clinical judgement	Lack of Access
Age					
	18-24	30%	22%	54%	30%
	25-34	20%	30%	24%	19%
	35-44	10%	12%	4%	21%
	55-64	15%	36%	18%	30%
Gender					
	Female	20%	74%	66%	5%
	Male	40%	26%	34%	95%
Primary SUD					
	Opioids	20%	4%	35%	22%
	Alcohol	40%	72%	26%	69%
	Cannabis	10%	24%	39%	9%
	Other	5%	10%	15%	12%

Differences between Referred and Received Level of Care (Hypothetical Data)



Differences between Referred and Received by Clinical Characteristics (Hypothetical Data)

Percent Not Receiving Recommended Level of Care



Reasons for Clinical Judgment Over-ride

Possible Reasons for Over-ride	Opportunities for Quality Improvement
LOC Decision Criteria/ Algorithm not "correct" for my client	Work with ASAM to change the algorithm
Referred to residential rather than outpatient because my client needs housing	Develop sober housing
Referred to outpatient rather than residential because residential programs have poor care transitions	
Other ideas?	

– Other ideas: Type in chat or raise hand and verbalize

Reasons for Client Preference Over-ride

Possible Reasons for Over-ride	Opportunities for Quality Improvement
I can't go to residential because I don't childcare	Provide programs for mothers with their children.
I can't go to intensive outpatient because I can't miss work and the clinic is located too far away	Provide evening hours, telehealth counseling, transportation support
Other Ideas?	

– Other ideas: Type in chat or raise hand and verbalize

Reasons for MCO denial of ASAM recommended LOC

- Possible reasons
 - Did not go to a lower level of care first
 - Failed drug tests or dropped out of prior programs
 - Lack of clinician fidelity to criteria
 - Other: Put in chat or raise hand and verbalize
- Possible quality improvement opportunities

- Other: Put in chat or raise hand and verbalize

Benefits for ASAM Review for Parity Compliance

- Parity Compliance example from NY AG Decision
- Denied 47% of its members' claims for inpatient substance use versus than 18% of its members' inpatient medical/surgical claims during the same period.
- Adverse determination letters denying behavioral health claims are generic and lack specific detail about why coverage was denied for particular members. The letters also fail to explain adequately the medical necessity criteria used in making the determinations and why members failed to meet such criteria.
- **Remedy** Use LOCADTR for determining medical necessity criteria.

Example from New York

- When plan does not agree with the LOC based on the clinical assessment information, the plan can complete the LOCADTR tool separately, based on the clinical assessment information.
- It is expected that the plan will contact the provider to walk through the answers to the LOCADTR questions and determine the differences in how the assessment is being interpreted. Ideally, this will be a clinically- oriented conversation between the plan and provider and will result in a mutually agreed upon level of care.

Limitations for Level of Care Data

- How much can clinicians influence the assessment?
- How much can clinicians influence the LOC algorithm/decision?
- Computerized versions are more standardized, but typically must be purchased from third party vendors.
- Longer assessments may be more accurate for LOC determination, but patient burden and intrusiveness may undermine therapeutic alliance and treatment effectiveness.
- Longer assessments are particularly problematic when patients are just entering treatment.
- LOC recommendations may change as patient develops trust with clinician and clinician learns more about the patient.
- Other limitations or trade-offs that you have experienced?



- Patient placement criteria have helped improve SUD system
- SUD LOC data maybe a valuable resource for improving capacity and quality of treatment

References

- Level of Care for Alcohol and Drug Treatment Referral 3.0 Manual (ny.gov)
- o https://www.asam.org/asam-criteria
- Neighbors CJ, Hussain S, O'Grady M, Manseau M, Choi S, Hu X, Burke C, Lincourt P. Predictive validity of the New York State Level of Care for Alcohol and Drug Treatment Referral (LOCADTR) for continuous engagement in treatment among individuals recommended for outpatient care. J Subst Abuse Treat. 2021 Dec;131:108559.
- O'Grady MA, Neighbors CJ, Lincourt P, Burke C, Maldonado A. Development and Testing of an Addiction Treatment Level of Care Determination Tool. J Behav Health Serv Res. 2019 Jul;46(3):487-496.
- Crable EL, Benintendi A, Jones DK, Walley AY, Hicks JM, Drainoni ML. Translating Medicaid policy into practice: policy implementation strategies from three US states' experiences enhancing substance use disorder treatment. Implement Sci. 2022 Jan 6;17(1):3.
- Mark TL, Hinde JM, Barnosky A, Joshi V, Padwa H, Treiman K. Is implementation of ASAMbased addiction treatment assessments associated with improved 30-day retention and substance use? Drug Alcohol Depend. 2021 Sep 1;226:108868.
- Mark TL, Vandivort-Warren R. Spending trends on substance abuse treatment under private employer-sponsored insurance, 2001-2009. Drug Alcohol Depend. 2012 Oct 1;125(3):203-7. doi: 10.1016/j.drugalcdep.2012.02.013. Epub 2012 Mar 19. PMID: 22436972.
- Padwa H, Mark TL, Wondimu B. What's in an "ASAM-based Assessment?" Variations in Assessment and Level of Care Determination in Systems Required to Use ASAM Patient Placement Criteria. J Addict Med. 2022 Jan-Feb 01;16(1):18-26. :

Questions & Discussion

- My contact information:
 - Tami L Mark, Ph.D., M.B.A
 - <u>tmark@rti.org</u>
 - 240-636-2410